
# HIGH PERFORMANCE HEAVY DUTY, SUPER SAVINGS.

# Super II ECO® 2hp

Single Speed Pump

Built to last and engineered to perform under the most demanding conditions.









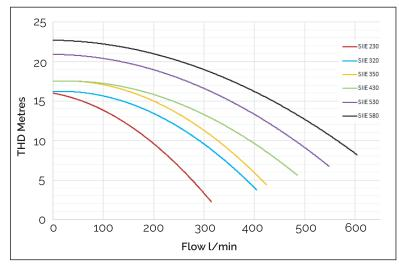
# **Super II ECO®**

## Single Speed Pump

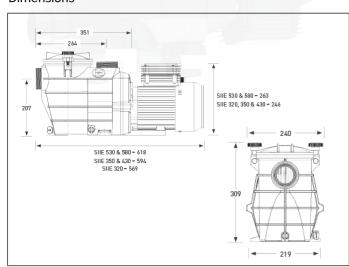
# PERFORMANCE OF A LIFETIME.

- Heavy duty, high performance motor with advanced airflow ventilation for quieter, cooler operation.
- Full flow hydraulics allow a greater flow at a lower operational cost.
- Simple access the motor and entire drive group assembly can be removed, without disturbing pipe or mounting connections by disengaging just six bolts.
- ' Warranty: 2 years + 1 year if purchased from a Totally Hayward Partner.

### Flow Charts



### **Dimensions**



MODEL NUMBER	INGRESS PROTECTION	MAX INPUT POWER (KW)	INPUT AMPS	НР	LENGTH x WIDTH (mm)	PVC PIPE (mm)	NOISE DB (A)@1M	WEIGHT (Kg)
SIIE 230	IPX5	0.74	3.3	0.75	569 X 240	40/50	< 70	12.5
SIIE 320	IPX5	0.98	4.34	1	569 X 240	40/50	< 70	13.4
SIIE 350	IPX5	1.1	5.1	1.25	594 X 240	40/50	< 70	15.3
SIIE 430	IPX5	1.38	6.23	1.5	594 X 240	40/50	< 70	15.3
SIIE 530	IPX5	1.86	8.33	2	618 X 240	40/50	< 70	19.05
SIIE 580	IPX5	2.33	10.46	3	618 X 240	40/50	< 70	20.8